

A little help.

Fund Update

This fund update was first made publicly available on 3 May 2022

What is the purpose of this update?

This document tells you how the AMP Aggressive Fund has performed and what fees were charged. The document will help you to compare the fund with other funds. AMP Wealth Management New Zealand Limited prepared this update in accordance with the Financial Markets Conduct Act 2013. This information is not audited and may be updated.


Description of this fund

The fund has a well-diversified portfolio that aims to provide growth, primarily through holding growth assets with a low allocation to income assets. The fund aims to achieve high returns, in exchange there will be larger movements up and down in the value of your investments.

Total value of the fund	\$577,449,507	
Number of investors in the fund	27563	
The date the fund started	1 October 2007	

What are the risks of investing?

Risk indicator for the AMP Aggressive Fund:



The risk indicator is rated from 1 (low) to 7 (high). The rating reflects how much the value of the fund's assets goes up and down. A higher risk generally means higher potential returns over time, but more ups and downs along the way.

To help you clarify your own attitude to risk, you can seek financial advice or work out your risk profile at sorted.org.nz/tools/investor-kickstarter.

Note that even the lowest category does not mean a risk-free investment, and there are other risks that are not captured by this rating.

This risk indicator is not a guarantee of a fund's future performance. The risk indicator is based on the returns data for the past 5 years. While risk indicators are usually relatively stable, they do shift from time to time. The risk indicator will continue to be updated in future fund updates.

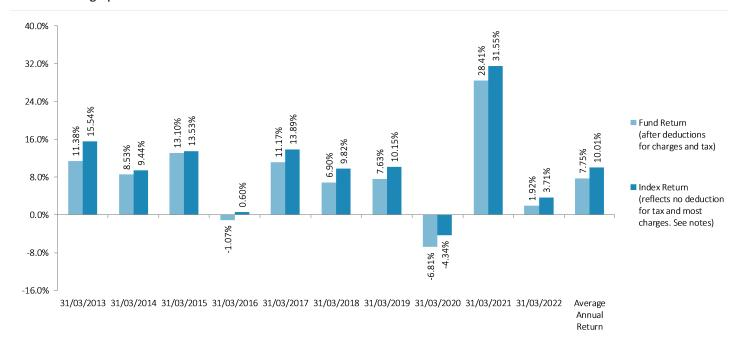
See the product disclosure statement (PDS) for more information about the risks associated with investing in this fund.

How has the fund performed?

	Average over past 5 years ^{1,2}	Past year ^{1,2}
Annual return (after deductions for charges and tax)	7.01%	1.92%
Annual return (after deductions for charges but before tax)	7.86%	2.70%
Composite of market index annual return (reflects no deduction for charges and tax) and peer group index annual return (after deductions for charges but before tax)	9.56%	3.71%

The market index annual return is based on a composite index, calculated using the target investment mix weightings of the underlying market indices that the fund invests into. Additional information about the market index is available on the offer register at disclose-register.companiesoffice.govt.nz. Index disclaimers can be found on the AMP website at amp.co.nz/indexdisclaimers.

Annual return graph^{1,2}



This shows the return after fund charges and tax for each of the last 10 years ending 31 March. The last bar shows the average annual return for the last 10 years, up to 31 March 2022.

Important: This does not tell you how the fund will perform in the future.

Returns in this update are after tax at the highest prescribed investor rate (PIR) of tax for an individual New Zealand resident. Your tax may be lower.

What fees are investors charged?

Investors in the AMP Aggressive Fund are charged fund charges. In the year to 31 March 2021 these were:

	% of net asset value
Total fund charges (estimated) ³	1.35%*
Which are made up of -	
Total management and administration charges (estimated)	1.35%
Including -	
Manager's basic fee (estimated)	1.13%
Other management and administration charges (estimated) ⁴	0.22%
Total performance-based fees	0.00%
Other charges	Dollar amount per investor or description of how charge is calculated
Member fee	\$23.40

^{*} Based on a decrease in the Manager's basic fee and Other management and administration charges, the Manager estimates that the total fund charges for the next scheme year will reduce to 0.93% of the net asset value.

Different member fees or fee rebates may apply to some members. Any different fees or rebates will be set out in the Member Booklet or supplement, if applicable, which you can request from your Adviser.

Investors may also be charged individual action fees for specific actions or decisions (for example, for withdrawing from or switching funds). See the 'fees and other charges' document on the entry relating to the offer of interests in the AMP KiwiSaver Scheme maintained on the offer register (disclose-register.companiesoffice.govt.nz) for more information about those fees.

Small differences in fees and charges can have a big impact on your investment over the long term.

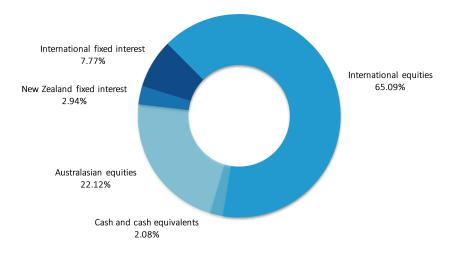
Example of how this applies to an investor

Craig had \$10,000 in the fund at the start of the year and did not make any further contributions. At the end of the year, Craig received a return after fund charges were deducted of \$192.00 (that is 1.92% of his initial \$10,000). Craig also paid \$23.40 in other charges. This gives Craig a total return after tax of \$168.60 for the year.

What does the fund invest in?

Actual investment mix⁵

This shows the types of assets that the fund invests in.



Target investment mix

This shows the mix of assets that the fund generally intends to invest in.

Asset Type	Allocation
Cash and cash equivalents	2.00%
New Zealand fixed interest	3.00%
International fixed interest	8.00%
Australasian equities	22.00%
International equities	65.00%
Listed property	0.00%
Unlisted property	0.00%
Commodities	0.00%
Other	0.00%

Top 10 investments⁵

Name	Percentage of fund net assets	Asset Type	Country	Credit rating (if applicable)
Apple Inc	2.70%	International equities	United States	N/A
Microsoft Corp	2.45%	International equities	United States	N/A
Fisher & Paykel Healthcare Corporation Limited	1.91%	Australasian equities	New Zealand	N/A
BNP USD Account	1.73%	Cash and cash equivalents	United States	N/A
Auckland International Airport Limited	1.31%	Australasian equities	New Zealand	N/A
Amazon.com Inc	1.30%	International equities	United States	N/A
Spark New Zealand Limited	1.28%	Australasian equities	New Zealand	N/A
Ebos Group Limited	1.04%	Australasian equities	New Zealand	N/A
Contact Energy Limited	1.03%	Australasian equities	New Zealand	N/A
Meridian Energy Limited	1.00%	Australasian equities	New Zealand	N/A
	Apple Inc Microsoft Corp Fisher & Paykel Healthcare Corporation Limited BNP USD Account Auckland International Airport Limited Amazon.com Inc Spark New Zealand Limited Ebos Group Limited Contact Energy Limited	Nameof fund net assetsApple Inc2.70%Microsoft Corp2.45%Fisher & Paykel Healthcare Corporation Limited1.91%BNP USD Account1.73%Auckland International Airport Limited1.31%Amazon.com Inc1.30%Spark New Zealand Limited1.28%Ebos Group Limited1.04%Contact Energy Limited1.03%	Nameof fund net assetsAsset TypeApple Inc2.70%International equitiesMicrosoft Corp2.45%International equitiesFisher & Paykel Healthcare Corporation Limited1.91%Australasian equitiesBNP USD Account1.73%Cash and cash equivalentsAuckland International Airport Limited1.31%Australasian equitiesAmazon.com Inc1.30%International equitiesSpark New Zealand Limited1.28%Australasian equitiesEbos Group Limited1.04%Australasian equitiesContact Energy Limited1.03%Australasian equities	Nameof fund net assetsAsset TypeCountryApple Inc2.70%International equitiesUnited StatesMicrosoft Corp2.45%International equitiesUnited StatesFisher & Paykel Healthcare Corporation Limited1.91%Australasian equitiesNew ZealandBNP USD Account1.73%Cash and cash equivalentsUnited StatesAuckland International Airport Limited1.31%Australasian equitiesNew ZealandAmazon.com Inc1.30%International equitiesUnited StatesSpark New Zealand Limited1.28%Australasian equitiesNew ZealandEbos Group Limited1.04%Australasian equitiesNew ZealandContact Energy Limited1.03%Australasian equitiesNew Zealand

The top 10 investments make up 15.75% of the fund.

Currency hedging

The fund will (or will invest in underlying funds that will) target:

- fully hedging foreign currency exposure from International fixed interest and Australasian equities;
- hedging foreign currency exposure from International equities Developed markets at 45.5% hedged to New Zealand dollars; and
- not hedging foreign currency exposure from International equities Emerging markets.

Key personnel

This shows the directors and employees who have the most influence on the investment decisions of the fund.

Name	Current position	Time in current position	Other current position	Time in other current position
Timothy Pritchard	Investment Committee	3 years and	General Counsel,	3 years and
	Member	0 months	AMP Wealth Management New Zealand	10 months
Jeffery Darren Ruscoe	Investment Committee	3 years and	Chief Client Officer,	3 years and
	Member	0 months	AMP Wealth Management New Zealand	0 months
Blair Robert Vernon	Investment Committee	10 years and	Chief Executive,	3 years and
	Member	9 months	AMP Wealth Management New Zealand	3 months
Mark David Ennis	Investment Committee	1 year and	Managing Director,	2 years and
	Member	8 months	AdviceFirst Limited	1 month

Further information

You can also obtain this information, the PDS for the AMP KiwiSaver Scheme, and some additional information from the offer register at disclose-register.companiesoffice.govt.nz.

Notes

- From 12 July 2021, AMP Wealth Management New Zealand Limited (AMPWM) took over from AMP Capital Investors (New Zealand) Limited (AMP Capital), now known as Macquarie Asset Management (NZ) Limited (Macquarie), as the underlying fund manager for this fund. The fund performance in the table shows fund performance which relates to both AMPWM (with support from BlackRock Investment Management (Australia) Limited) and AMP Capital, now known as Macquarie.
- For the table, we have used a combined composite index and appropriate market index to calculate market index returns because the fund ceased to invest in relevant assets during the quarter ending 30 September 2021. For the bar graph, index returns have been calculated with reference to a composite index or appropriate market index. The composite index is calculated using the target investment mix weightings of the underlying market and peer group indices for the asset classes that the fund invested into. A composite index may be a less reliable indicator of performance than an appropriate market index. In the table and bar graph, the return for the market index reflects no deduction for fund charges, and the return for the market index reflects no deduction for fund charges, and the return for the market index reflects no deduction for fund charges, and the return for the market index reflects no deduction for fund charges, and the return for the market index reflects no deduction for fund charges, and the return for the market index reflects no deduction for fund charges, and the return for the market index reflects no deduction for fund charges, and the return for the market index reflects no deduction for fund charges, and the return for the market index reflects no deduction for fund charges, and the return for the market index reflects no deduction for fund charges, and the return for the market index reflects no deduction for fund charges, and the return for the market index reflects no deduction for fund charges and the return for the market index reflects no deduction for fund charges and the return for the market index reflects no deduction for the market index reflects no dtrading expenses and tax, and the return for the peer group index (forming part of the composite index) reflects deductions for fund charges and trading expenses, but before tax.
- The total fund charges are inclusive of any applicable GST.
- The other management and administration charges include estimates of underlying fund charges provided by underlying fund managers. The balance dates of the underlying fund(s) do not align with the balance date of the fund. To estimate the charges, AMP includes the underlying fund charges as at the relevant underlying fund(s) balance date, adjusted (where required) to reflect any material changes advised to AMP by the relevant underlying manager as having occurred during the intervening period.
- The actual investment mix and top ten investments have been calculated excluding cash and cash equivalents held for operational purposes.

Phone 0800 267 5494 **Email** kiwisaver@amp.co.nz

Web amp.co.nz

Follow Us On f in y

Want to know more?

For more information about the Scheme, please visit amp.co.nz/kiwisaver, contact us on 0800 AMP KIWI (0800 267 5494) or talk to your Adviser today.